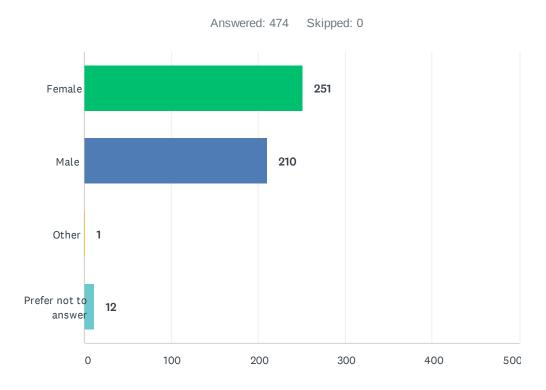
Gap Analysis of Bow Valley Sports and Recreation Facilities and Services

Appendix B

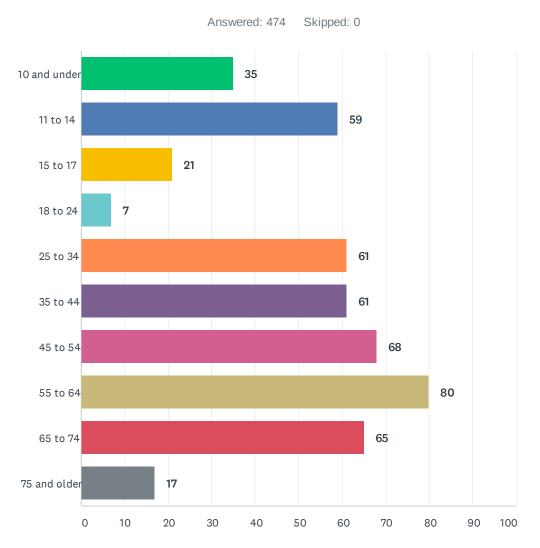
Community Survey

Q1 What is the gender of the person you are representing in your survey answers?



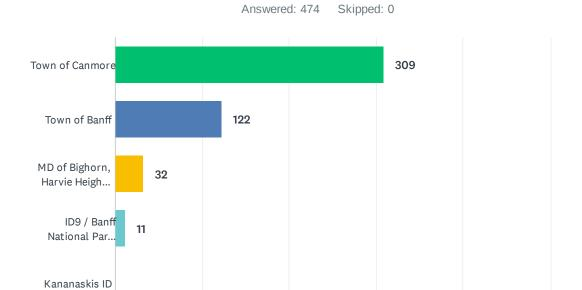
ANSWER CHOICES	RESPONSES	
Female	52.95%	251
Male	44.30%	210
Other	0.21%	1
Prefer not to answer	2.53%	12
TOTAL		474

Q2 What is the age group of the person are you representing in your survey answers?



ANSWER CHOICES	RESPONSES	
10 and under	7.38%	35
11 to 14	12.45%	59
15 to 17	4.43%	21
18 to 24	1.48%	7
25 to 34	12.87%	61
35 to 44	12.87%	61
45 to 54	14.35%	68
55 to 64	16.88%	80
65 to 74	13.71%	65
75 and older	3.59%	17
TOTAL		474

Q3 In which community do you live?



200

300

400

500

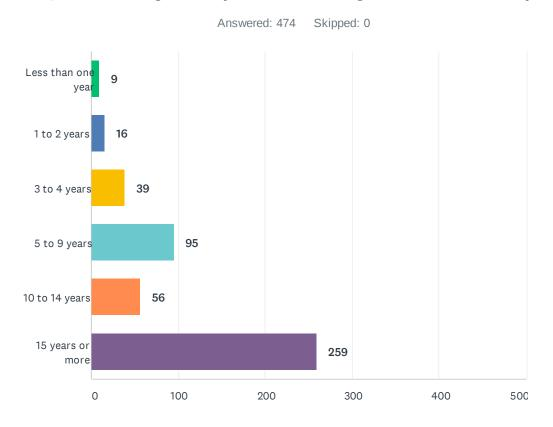
Stoney Nakoda Nation

0

100

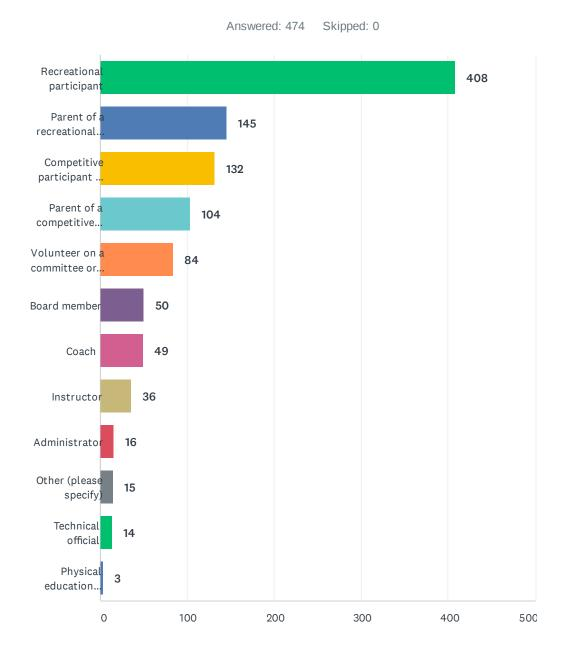
ANSWER CHOICES	RESPONSES	
Town of Canmore	65.19%	309
Town of Banff	25.74%	122
MD of Bighorn, Harvie Heights, Dead Man's Flats, Exshaw or Lac des Arcs	6.75%	32
ID9 / Banff National Park (outside of the Town of Banff)	2.32%	11
Kananaskis ID	0.00%	0
Stoney Nakoda Nation	0.00%	0
TOTAL		474

Q4 How long have you been living in the Bow Valley



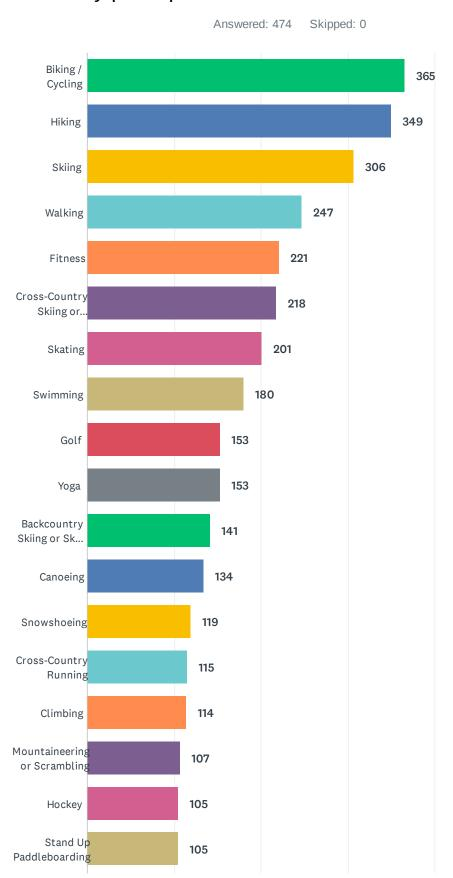
ANSWER CHOICES	RESPONSES	
Less than one year	1.90%	9
1 to 2 years	3.38%	16
3 to 4 years	8.23%	39
5 to 9 years	20.04%	95
10 to 14 years	11.81%	56
15 years or more	54.64%	259
TOTAL		474

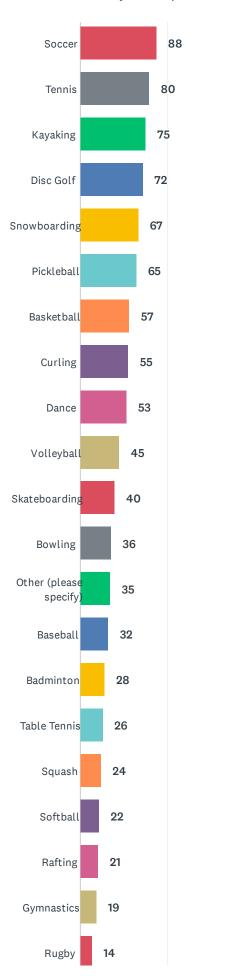
Q5 Which category or categories best describe your involvement in sport? You can select more than one.

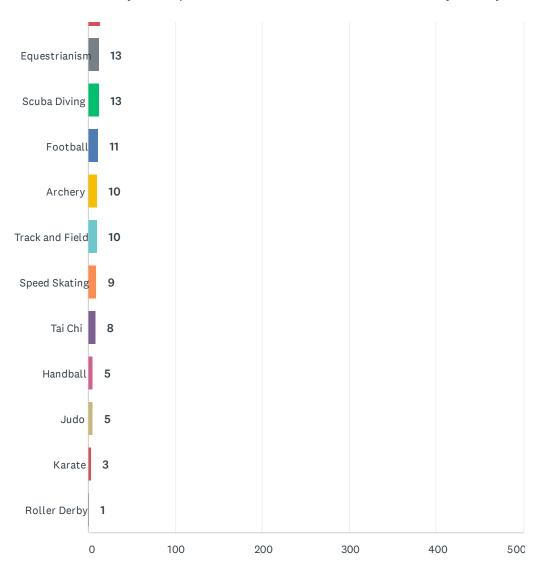


ANSWER CHOICES	RESPONSES	
Recreational participant	86.08%	408
Parent of a recreational participant	30.59%	145
Competitive participant / athlete	27.85%	132
Parent of a competitive participant / athlete	21.94%	104
Volunteer on a committee or at special events	17.72%	84
Board member	10.55%	50
Coach	10.34%	49
Instructor	7.59%	36
Administrator	3.38%	16
Other (please specify)	3.16%	15
Technical official	2.95%	14
Physical education teacher	0.63%	3
Total Respondents: 474		

Q6 During a typical one year period (pre-COVID19), which sports do you normally participate in? You can select more than one.



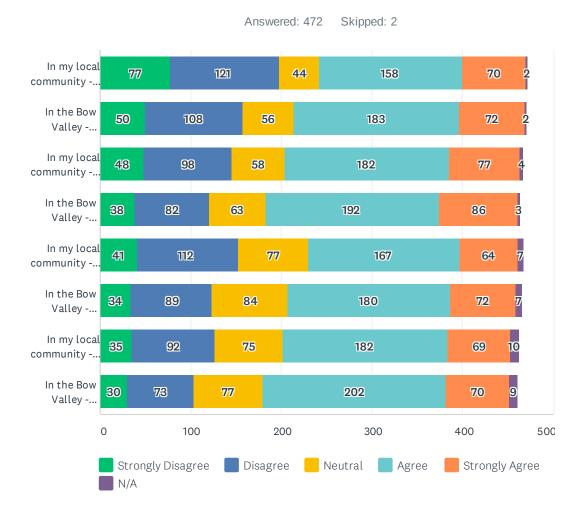




ANSWER CHOICES	RESPONSES	
Biking / Cycling	77.00%	365
Hiking	73.63%	349
Skiing	64.56%	306
Walking	52.11%	247
Fitness	46.62%	221
Cross-Country Skiing or Biathlon	45.99%	218
Skating	42.41%	201
Swimming	37.97%	180
Golf	32.28%	153
Yoga	32.28%	153
Backcountry Skiing or Ski Touring	29.75%	141
Canoeing	28.27%	134
Snowshoeing	25.11%	119
Cross-Country Running	24.26%	115
Climbing	24.05%	114
Mountaineering or Scrambling	22.57%	107
Hockey	22.15%	105
Stand Up Paddleboarding	22.15%	105
Soccer	18.57%	88
Tennis	16.88%	80
Kayaking	15.82%	75
Disc Golf	15.19%	72
Snowboarding	14.14%	67
Pickleball	13.71%	65
Basketball	12.03%	57
Curling	11.60%	55
Dance	11.18%	53
Volleyball	9.49%	45
Skateboarding	8.44%	40
Bowling	7.59%	36
Other (please specify)	7.38%	35
Baseball	6.75%	32

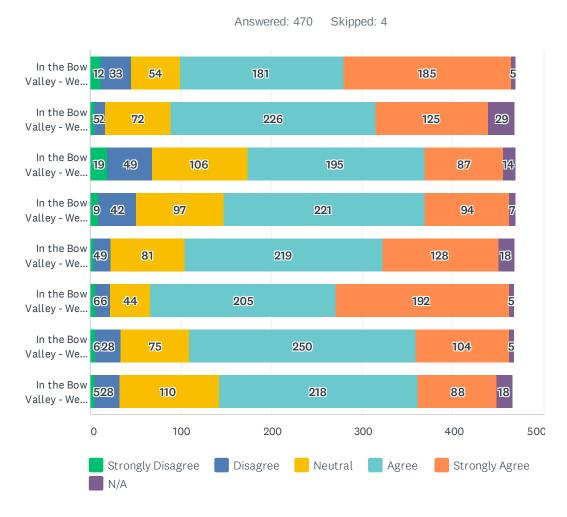
Badminton Table Tennis	5.91% 5.49%	28 26
Squash	5.06%	24
Softball	4.64%	22
Rafting	4.43%	21
Gymnastics	4.01%	19
Rugby	2.95%	14
Equestrianism	2.74%	13
Scuba Diving	2.74%	13
Football	2.32%	11
Archery	2.11%	10
Track and Field	2.11%	10
Speed Skating	1.90%	9
Tai Chi	1.69%	8
Handball	1.05%	5
Judo	1.05%	5
Karate	0.63%	3
Roller Derby	0.21%	1
Total Respondents: 474		

Q7 On Sport and Recreation Facilities, Services and Programs (Municipal, Private, Provincial, Federal and others):For the following statements please select an answer that best describes your opinion on sport and recreation in your local community (Banff, Canmore, etc.) and the Bow Valley.



	STRONGLY DISAGREE	DISAGREE	NEUTRAL	AGREE	STRONGLY AGREE	N/A	TOTAL	WEIGHTED AVERAGE
In my local community - Facilities are sufficient in number/availability for the sports and activities I participate in	16.31% 77	25.64% 121	9.32% 44	33.47% 158	14.83% 70	0.42%	472	3.05
In the Bow Valley - Facilities are sufficient in number/availability for the sports and activities I participate in	10.62% 50	22.93% 108	11.89% 56	38.85% 183	15.29% 72	0.42%	471	3.25
In my local community - Facilities are of sufficient quality for the sport and activities I participate in	10.28% 48	20.99% 98	12.42% 58	38.97% 182	16.49% 77	0.86%	467	3.31
In the Bow Valley - Facilities are of sufficient quality for the sport and activities I participate in	8.19% 38	17.67% 82	13.58% 63	41.38% 192	18.53% 86	0.65%	464	3.45
In my local community - Services & Programs are sufficient in number/availability for the sport and activities I participate in	8.76% 41	23.93% 112	16.45% 77	35.68% 167	13.68% 64	1.50%	468	3.22
In the Bow Valley - Services & Programs are sufficient in number/availability for the sport and activities I participate in	7.30% 34	19.10% 89	18.03% 84	38.63% 180	15.45% 72	1.50%	466	3.36
In my local community - Services & Programs are of sufficient quality for the sport and activities I participate in	7.56% 35	19.87% 92	16.20% 75	39.31% 182	14.90% 69	2.16%	463	3.35
In the Bow Valley - Services & Programs are of sufficient quality for the sport and activities I participate in	6.51% 30	15.84% 73	16.70% 77	43.82% 202	15.18% 70	1.95% 9	461	3.46

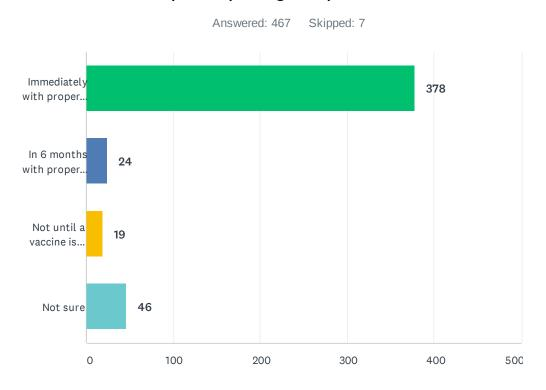
Q8 On Sport and Recreation as a Whole:For the following statements please select an answer that best describes your opinion on sport and recreation in the Bow Valley.



	STRONGLY DISAGREE	DISAGREE	NEUTRAL	AGREE	STRONGLY AGREE	N/A	TOTAL	WEIGHTED AVERAGE
In the Bow Valley - We Recognize Sport as a Valuable Community Asset: we help sport live up to its full potential and enable it to contribute to the well-being of the entire community.	2.55% 12	7.02% 33	11.49% 54	38.51% 181	39.36% 185	1.06%	470	4.06
In the Bow Valley - We Champion Ethical Conduct: we commit to fair play, have respect for the rules, officials, coaches and players - we make this a priority both on and off the field.	1.07% 5	2.56% 12	15.35% 72	48.19% 226	26.65% 125	6.18%	469	4.03
In the Bow Valley - We Promote Inclusion: we remove barriers, encourage participation and make it possible for everyone to get involved and stay involved.	4.04% 19	10.43% 49	22.55% 106	41.49% 195	18.51% 87	2.98%	470	3.62
In the Bow Valley - We Strengthen Connections: we create opportunities for people to get together through sport, make newcomers feel welcome, promote friendship, trust, cooperation and respect.	1.91%	8.94% 42	20.64% 97	47.02% 221	20.00%	1.49%	470	3.75
In the Bow Valley - We Support Excellence: teams and athletes carry the hearts and hopes of the community wherever they compete and we help them to be the best they can be.	0.85% 4	4.05% 19	17.27% 81	46.70% 219	27.29% 128	3.84%	469	3.99
In the Bow Valley - We Foster Healthy, Active Lifestyles: we inspire people to get active and stay active, offer a variety of sport opportunities (both structured and unstructured) that are inviting, enjoyable and rewarding for all.	1.28%	3.42% 16	9.40%	43.80% 205	41.03% 192	1.07%	468	4.21
In the Bow Valley - We Create Safe and Welcoming Environments: we develop, protect and nurture places and spaces that are hospitable and conducive to the safe enjoyment of sport.	1.28%	5.98% 28	16.03% 75	53.42% 250	22.22% 104	1.07% 5	468	3.90
In the Bow Valley - We	1.07%	6.00%	23.55%	46.68%	18.84%	3.85%		

volunteers) whose contribution makes sport possible and positive in the community.	

Q9 Regarding the COVID19 pandemic, when do you or your child feel comfortable participating in sport and recreation:



ANSWER CHOICES	RESPONSES	
Immediately with proper protocols that offer the highest level of protection	80.94%	378
In 6 months with proper protocols that offer the highest level of protection	5.14%	24
Not until a vaccine is available	4.07%	19
Not sure	9.85%	46
TOTAL		467

Q10 If you believe we have missed anything that covers important issues concerning sport or recreation in the Bow Valley, please share your comments with the Bow Valley True Sport and Recreation Council below:

Answered: 135 Skipped: 339

Q11 This information will be kept confidential. If you would like to be contacted for additional input and/or participate in one of our upcoming workshops to share added feedback, please insert your name and contact information below.

Answered: 126 Skipped: 348

ANSWER CHOICES	RESPONSES	
Name	97.62%	123
Sport	76.19%	96
Address	0.00%	0
Address 2	0.00%	0
Town/Region	96.03%	121
State/Province	0.00%	0
ZIP/Postal Code	0.00%	0
Country	0.00%	0
Email Address	92.86%	117
Phone Number	84.92%	107

Q12 The personal information that you provide to the Bow Valley True Sport and Recreation Council is collected under the Freedom of Information and Protection of Privacy (FOIP) Act - section 33(c). The information will be used for the purpose of research into sport and recreation in the Bow Valley. Collected personal information is protected from unauthorized access, collection, use, and disclosure in accordance with the FOIP Act and can be reviewed upon request subject to the provisions under the Act. Questions regarding the collection of personal information can be directed to: bvtsrc@gmail.com By submitting this survey you agree to the above and certify your responses are truthful. If you have any additional comments for the Bow Valley True Sport and Recreation Council please share them here or contact Mario Leonard at bvtsrc@gmail.com Thank you for your time and input toward our efforts to improve sport and recreation in the Bow Valley!

Answered: 12 Skipped: 462